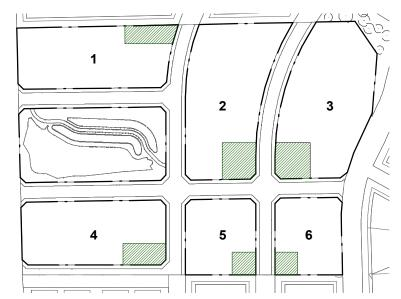
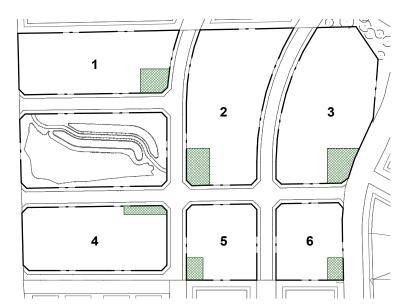


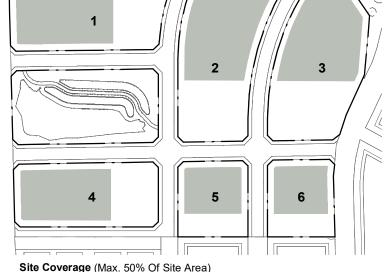
Required Landscape Area (30% Of Site Area)



Required Communal Open Space On Ground

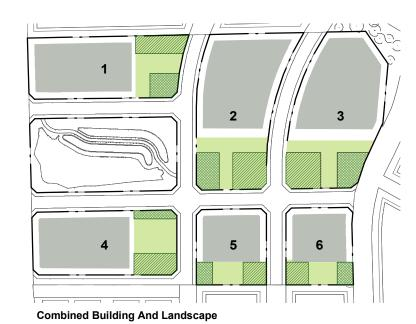


Required Deep Soil Zone (Min. 7% Of Site Area)





Site Coverage (Max. 50% Of Site Area)



Landscape Area Communal Open Space On Ground Deep Soil Zone (7% Of Site Area)

Max. Site Cover Area

NOTE: Illustrated Areas Are Shown As Proportionate Requirement Per Site. Shape Of Outline Is Indicative Only.



